Panasonic

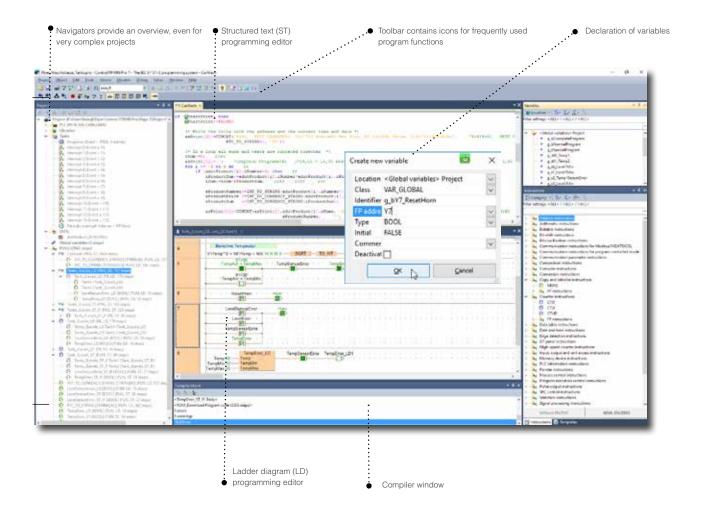
## **Control FPWIN Pro**

# PLC PROGRAMMING SOFTWARE



One tool for all programmable controllers from Panasonic

Control FPWIN Pro is the Panasonic programming software developed according to the international standard IEC 61131-3 and aimed at achieving compatibility and reusability. Control FPWIN Pro allows the migration of time-tested programs and software solutions so that programmers can switch for example to the new FP7 series and still use all their knowledge and know-how.



#### Low engineering cost and short time to market

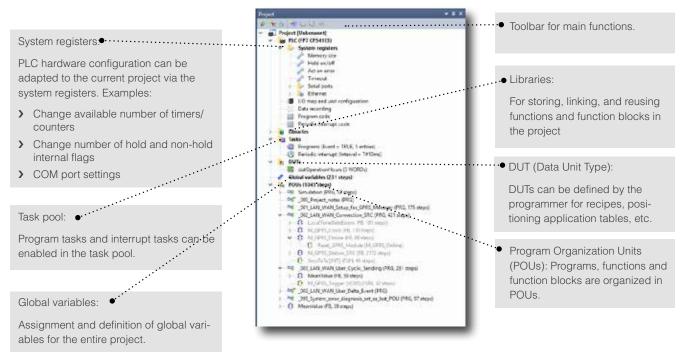
- > Reuse of time-tested software parts and programming units
- > Universal software for scalable and long-term available hardware platforms
- > Simple licensing

#### Simple to learn – gets you there faster – little maintenance necessary

- > Intuitive user interface thanks to clear navigator structure and simple project management
- > 5 different programming languages, user interface in 8 languages
- > Multi-language Unicode support
- > Comprehensive remote diagnosis, programming, maintenance and control via Ethernet, USB, RS232C interface, or modem

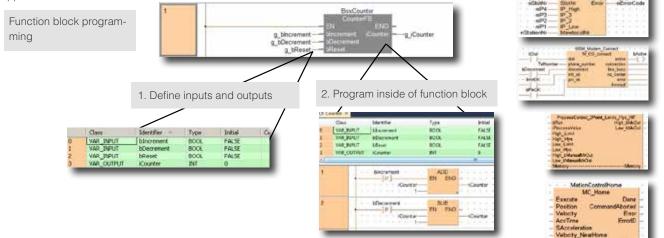
## The navigator

The clear graphic representation of the project hierarchy in the navigator provides an overview even for very complex projects. To access any object of the project, simply double click it.



## Higher efficiency thanks to reuse of functions and function blocks

Reusing functions and function blocks saves programming and debugging time. We offer ready-made libraries for all PLCs including online help and programming examples for standard routines and special applications.



Examples of function blocks:

## Free download of comprehensive and powerful libraries

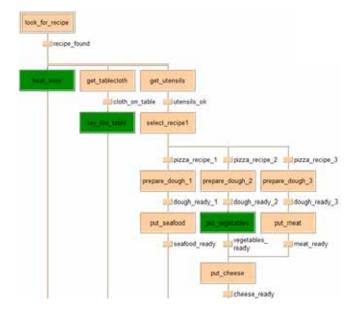
Over the years, Panasonic has developed a large collection of function blocks and libraries in a worldwide cooperation. The continually expanded collection is available to customers for free. Some examples from our library portfolio:

- > Motion control libraries for different servo drives
- > Communication libraries for multiple data transfer protocols
- > Libraries for configuring masters and slaves for many fieldbus systems

Please visit our download center on our website www.panasonic-electric-works.com. There you can find an overview over all available libraries.

5	Programm "Lauflicht" mit Richtungswinchsel
ż	eys_Sidi intScan 16601MOVE 
3	statotzorentation g. wAusgangeworten16401 Richtung
	Technog Twissgargwort-28106000 Fochung
6	sys_bPuse ts Rothung BNE EN BNO [P]] [7]] EN BNO g_wAusgingswort 1640000 PI t N
•	sys_tPlutee1s Biotrum EN ENO g_wAusgangswort 15m0000 1 1 1 1 1 1

## Sequential function chart (SFC)



## Comprehensive help system

A flexible choice of editors (instruction list IL, function block diagram FBD, ladder diagram LD, sequential function chart SFC, structured text ST) decreases programming time considerably, allowing you to choose the programming language with which you are most familiar or that best suits your project's structure.

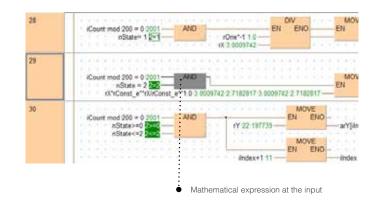
## Useful tool tips

Tool tips provide information quickly, e.g. current values, data types, comments or addresses.

## Structured text (ST)

() SPUT_DT_INT ×	•)
Hif (IsInstructionSupported) TV TC TO DISTRIP) ( Sthen	
in interesting ported in the interest of the	
FP SEC TO DIBIN (IN, dutDIBIN) /	
YEAR 1. dutDIBIN.Year 2digita+2000)	
NONTE := dutOTBIN Month/	
DAY := dutDTBIN. Day:	
HOUR I= dutDIBIN. Hour:	
NINUTE IF dutOTBIN.Min/	
SECOND i= dutDTBIN.Sec:	
CEDE CAMINES CONTRACTOR CONTRACTOR CONTRACTOR CONTRACTOR CONTRACTOR CONTRACTOR CONTRACTOR CONTRACTOR CONTRACTOR	
elsif (IsInstructionSupported('TPS1 HEC TO DIMED')) #then	
iDaywInCurrentYear :- DIHT_TO_INT(diDaysAfter2001 - diDays1);	1
if (diDaysAfter2001 >= diDays2) then	
YEAR := YEAR + 1:	
iDaysInCurrentYear := DINT TO INT(diDaysAfter2001 - diDays2);	
and if:	
ens	
YEAR 1= YEAR - 2000:	
and a second a second	
NONTH := 13:	
1592AT	
NONTH := MONTH - 1;	
iDays3 := miDaysCfY365[MONTH])	
1f (NOSTH > 2 and (YEAR Nod 4 = 0)) then	
1Days3:=1Days3 = 1:	
end 1f:	
UNTIL (iDays) (= iDaysInCurrentYear)	
END_REPEAT:	

## Function block diagram (FBD)



<sup>10</sup> Unit\_Analoginput\_FPOR\_ADB, Read from FPOR-ADB unit The beneficial and the set of t



	Unit_AnalogInput_FP0R_AD8
	ilOWordOffset ilnChannel0
	wInChannel0_Config iInChannel1 -
Unit Analogh	wInChonnel1_Config ilnChannel2 -
1 ilOWordOffset	wInCVAR_INPUT, WORD, 0,
g_wChannel0 Co	winC Config input of channel 0 as follows:
g_wChate	winC 0 = -10 to +10V
	winC 1 = -5 to +5V
g_wChappol2	winC 2 = 0 to 10V
g_wChai	wInC 3 = 0 to 5V / 0 to 20mA
DT4	_ J

**Data monitor** 

#### Deactivate / activate networks, variables, and program tasks

# Richtung Richtung -Subjection and

For code generation, the network selected can be activated or deactivated.

Deactivated networks are crossed out in the network information area or network list.

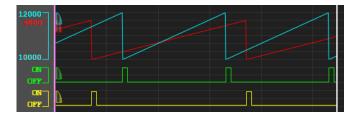
It is also possible to activate or deactivate complete parts of the program or individual variables.

#### Monitoring LD Monitoring ST ceptorTimeStarkp T#51s Telts T#240s 217,217,960,36 177 D - 117 Vol 101 121-Setup IP Cools IP1 -Setup IP Cools IP2 -771 10 10 HIT TO STRENG LEADING JEROSIE er User - CORLAT - I MORS DA

When you have opened a POU body on your screen, the variables in the corresponding POU can be monitored in online mode at the same time.

	POU name		Comment	1 E	
0	_001_GPRS_Setup_GMODS3_for_GPRSmana				
1	_002_GPRS_Connection				
2	001_GPR5_User_Cyclic_Send				
X	003 GPRS User Detta Event				
4	_999_System_error_diagnosis_set_as_tast_P				
5	Simulation	54	VAR_GLOBAL	g_bBurglary	
6		3	VAR GLOBAL	g hP2_Alarm_Compensation	
		56	VAR_GLOBAL	g_bP2_ManualOperation	
		57	VAR_GLOBAL	q_bP1_Alarm	

## **FPTimeChart**



## **Powerful compiler options**



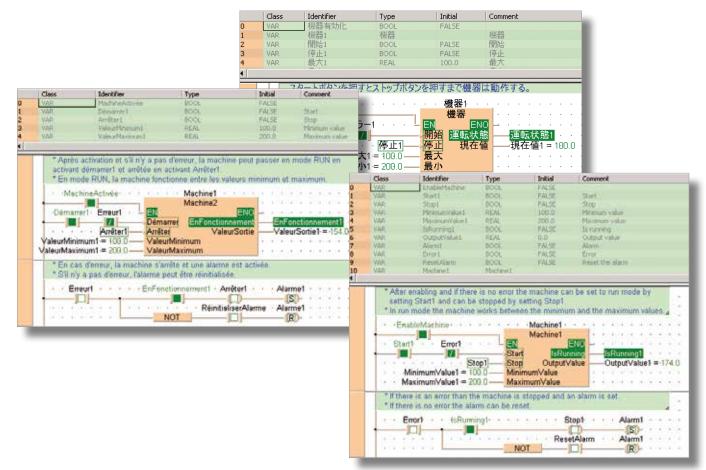
You can specify the memory areas by simply adjusting the sliders.

Control FPWIN Pro offers a wealth of addi- > Print preview of your entire project tional advanced functions that will help you save costs and increase productivity from the initial project planning to everyday operation.

- > Sophisticated online help
- > Upload of complete projects from the PLC, including comments
- > Recipe editor
- > Complex data types, e.g. STRING or DATE, for all PLCs
- > Useful syntax coloring and other color settings

#### Multi-language Unicode support

Because Control FPWIN Pro supports Unicode, comments, names of variables, functions, function blocks, and programs can be entered in any language. Umlauts and special characters containing accents or other diacritical marks are displayed correctly. No need to change any settings in Windows. Just use your normal keyboard.



## **Conditional compilation**

With conditional compilation, users can define conditions when to execute preprocessing instructions or translate certain parts of the program. This is the purpose of the preprocessing instruction #if, which works like the if statements in C.

The #if instruction is particularly helpful during debugging as it allows the user to exclude whole parts of the program from the compilation.

Thanks to the conditional compilation it is possible to create programs with the new features in Control FPWIN Pro 7 that are still compatible with older PLC versions that do not support the new features.

Some of the typical usages of conditional compilation are:

- > outputting a compiler error for certain PLC types
- > code generation that depends on the existence of a system variable
- > code generation if a system instruction is supported, which depends on the activation of a certain pulse output channel

Programming example: outputting a compiler error for certain PLC types

(\* Check the current plc type and output a compiler error \*)
#if ((SYS\_CURRENT\_PLC AND (SYS\_FP2 OR SYS\_FP2SH))<>0) #then
 OutputCompilerError('Wrong PLC type FP2, FP2SH');
#end\_if;

#### Software support

As expected, the latest version of the software includes even more command to help you efficiently program your PLC.

Among the innovations contained in the new version are many features that have been implemented for the FP7:

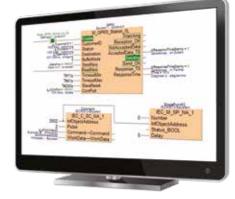
- > Clock/calendar function can now be configured in the software
- > Full support of IEC standard with POUs, data types, and instructions, etc.
- > New family of overloaded and type-safe instructions usable for 32-bit type PLCs (FP7) and 16-bit type PLCs
- > SD card instructions

Additional instructions for simplifying work with analog values, e.g.:

- > Scaling
- > Averaging
- > Assigning addresses for expansion units

- > Arrays of data unit types
- > Activation and deactivation of variables
- > Expressions usable as inputs
- > Conditional compilation
- > Contacts with comparison expressions

Together with the FP7, the new functions have simplified data handling even more. Data can be transmitted via Ethernet communication or stored on SD cards. Special logging and trace instructions help with data and process monitoring.



#### Years of experience ensure competence and innovation

For us, consistent quality management for all phases of development from design to implementation, and maintenance has the highest priority. This is why our processes are certified according to ISO 90001. It goes without saying that our programming system is fully compliant with the IEC 61131-3 standard.

Control FPWIN Pro 7, a structured, easy-to-use software with a simple software licensing system.

- > FP OPC Server
- The standard interface for data exchange between the PLCs of the FP series
- FP Data Analyzer The software for reading and displaying PLC data
- PCWAY Microsoft Excel add-in for data monitoring, logging and visualization
- Control FP Connect The ActiveX control for integrating Panasonic PLCs into applications
   Control Configurator MS
- Software tool for quick setup of GSM alarm message systems
- FP Web Designer
   Editor for creating websites and for visualizing process data collected by FP Web-Server
- FPGT Loader The software for easy upload of complete programs to touch panels or FP series PLCs

Programmers benefit from an extensive set of function blocks and user libraries, which have been developed on a worldwide level over many years and which can be downloaded for free.

Visit us on www.panasonic-electric-works.com.

Here, you find our comprehensive user libraries and a free demo version of Control FPWIN Pro 7 (10,000 steps).

Product	Order number
Control FPWIN Pro programming software, version 7, version for all FP series PLCs	FPWINPRO7S
Control FPWIN Pro upgrade to version 7	FPWINPRO7S-UPGRADE



#### Panasonic Electric Works Europe AG

#### Deutschland:

Caroline-Herschel-Straße 100 85521 Ottobrunn Tel. +49(0)89 45354-1000 Fax +49(0)89 45354-2111 info.peweu@eu.panasonic.com www.panasonic-electric-works.de

#### Vertriebs- und Servicebüros:

Essen Frankfurt Freiburg Hamburg Köln/Düsseldorf Mannheim München Nürnberg Stuttgart

#### Panasonic Electric Works Austria GmbH

#### Österreich:

Josef Madersperger Straße 2 A - 2362 Biedermannsdorf Tel. +43(0)2236 26846 Fax +43(0)2236 46133 info.pewat@eu.panasonic.com www.panasonic-electric-works.at

#### Vertriebs- und Servicebüros:

Oberösterreich Salzburg Steiermark Kärnten Tirol Vorarlberg

#### Panasonic Electric Works Schweiz AG

#### Schweiz:

Grundstrasse 8 CH-6343 Rotkreuz Tel. +41 (0) 41 7997050 Fax +41 (0) 41 7997055 info.pewch@eu.panasonic.com www.panasonic-electric-works.ch

# Panasonic